Overview Brochure





"We are creating what will be a one-of-a-kind residential condominium with South Flagler House, an unparalleled experience for people that are looking for the best."

> - STEPHEN M. ROSS CHAIRMAN AND FOUNDER, RELATED COMPANIES



A TIMELESS WATERFRONT MASTERPIECE

Designed by globally renowned Robert A.M. Stern Architects with interiors by Pembrooke & Ives. Crafted with a meticulous eye for quality and detail, each home offers exquisite design and spectacular views. The result is a masterpiece of timeless character and elegance to be enjoyed for generations.





Related Companies

Related Companies is a global real estate and lifestyle company defined by innovation in all aspects of design, development, service, sustainability and wellness. Formed 50 years ago, Related is the most prominent privately-owned real estate firm in the United States with a portfolio of over \$60 billion in assets owned or under development including the 28-acre Hudson Yards neighborhood on Manhattan's West Side, The Square in West Palm Beach, The Grand LA in California and The 78 in Chicago. South Flagler House will be Related's 17th luxury residential development with Robert A.M. Stern Architects. Related's residential properties are consistently heralded as best-inclass in their respective markets nationwide.

RELATED









THE CORTLAND

TRIBECA GREEN

THE CHATHAM



Robert A.M. Stern Architects

Robert A.M. Stern Architects (RAMSA) has become globally renowned for improving neighborhoods with iconic architecture that is thoughtfully scaled for a more pedestrian friendly experience at the street level. This timeless design will enhance contemporary lifestyles in an architectural vernacular inspired by the historic Palm Beach and West Palm Beach precedents, creating a welcome addition to the skyline that celebrates our history as well as our future.









70 VESTRY

220 CENTRAL PARK SOUTH

15 CENTRAL PARK WEST



Pembrooke & Ives

New York interior design firm Pembrooke & Ives curates intuitive, bespoke, and luxurious interiors that are designed to fundamentally and beautifully improve the experiences of the people who inhabit them. Adept at producing visionary concepts and executing them with impeccable finesse, the result is always a one-of-a-kind space in which attention to detail and level of comfort, character, and style exceeds every expectation. Previous projects range from residential to commercial, and collaboration is a key strength, along with sensitivity to setting and usage.




Andrew Sheinman, President



SMI Landscape Architecture

Located in the heart of downtown Palm Beach with clients throughout the U.S. and the Bahamas, SMI is a landscape architectural design firm specializing in master planning, garden design, landscape preservation and restoration, parks, botanical gardens, and commercial master planning. Founded in 1982, SMI's philosophy incorporates a 'botanical garden' approach fused with the historic and classical formal garden design framework, creating exotic and thoughtful landscape design solutions.



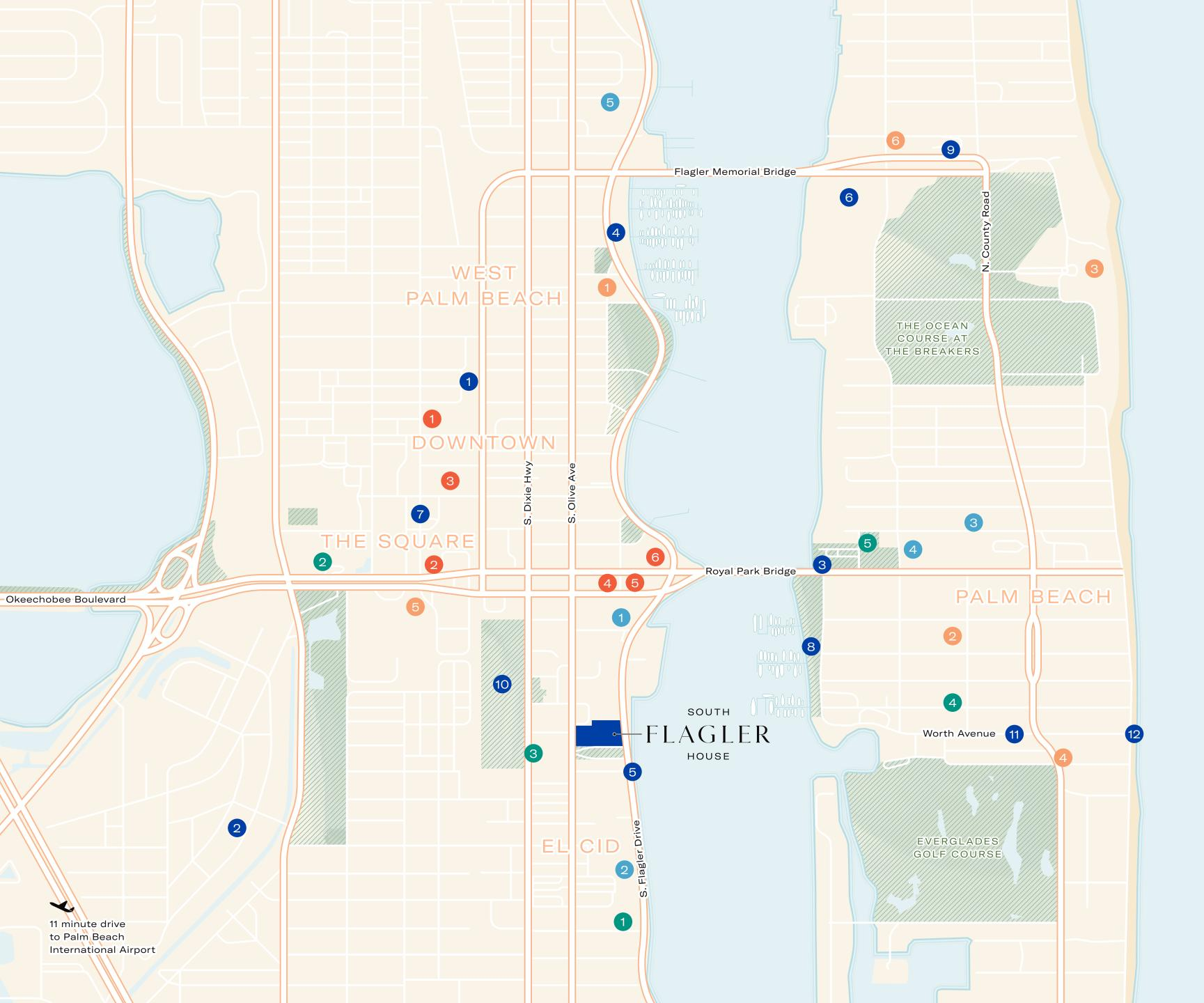
Jorge Sanchez, President



IDYLLIC WEST PALM BEACH

In an enviable and premier waterfront location in the heart of the thriving cultural quarter, benefiting from connectivity to Palm Beach Island and the prestigious Worth Avenue, South Flagler House offers an uncompromising lifestyle in an idyllic setting.





POINTS OF INTEREST

- **1** Brightline Station
- 2 Grandview Public Market
- 3 Palm Beach Lake Trail
- 4 Palm Harbor Marina
- 5 South Flagler Lake Trail
- 6 The Royal
- **7** The Square
- 8 Town of Palm Beach Marina
- Via Flagler by The Breakers
- 10 Woodlawn Cemetery Park
- 11 Worth Avenue
- 12 Worth Avenue Clock Tower

CULTURAL INSTITUTIONS

- 1 Ann Norton Sculpture Garden
- 2 Kravis Center
- 3 Norton Museum of Art
- **4** Preservation Foundation of Palm Beach
- **5** The Society of the Four Arts

HOTELS


- 1 The Ben Hotel
- 2 The Brazilian Court Hotel
- 3 The Breakers Palm Beach
- 4 The Colony Hotel
- 5 Hilton West Palm Beach
- 6 The White Elephant Hotel

EDUCATIONAL INSTITUTIONS

- 1 Palm Beach Atlantic University
- 2 Palm Beach Day Academy Lower Campus
- 3 Palm Beach Day Academy Upper Campus
- 4 Palm Beach Public Elementary School
- 5 Rosarian Academy

OFFICE BUILDINGS

- 1 360 Rosemary
- 2 CityPlace Tower
- 3 East & West Towers at The Square
- 4 Esperanté
- One Flagler*
- 6 Phillips Point





SOUTH FLAGLER HOUSE

AN EFFORTLESS LIFESTYLE

Residents will have access to lifestyle amenities of unprecedented range and quality. Swim, spa, fitness, dining and children's recreational spaces offer a wealth of opportunities for all ages to relax, train, socialize, entertain and play.

FEATURES AND AMENITIES

South Flagler House is located at the southeast gateway of a dynamic new cultural quarter that includes the important institutions of the Norton Museum of Art, its Gallery Park, the Ann Norton Sculpture Gardens, and Palm Beach Atlantic University.

South Flagler House features two soaring 28-story structures rising from a base lined with stepped gardens.

The architecture will masterfully blend with the timeless character and elegance of Palm Beach, while celebrating a prime waterfront location along Florida's Gold Coast providing permanent, unobstructed views of the water.

The property will be an important new landmark unlike anything else in the market and one of the most significant high-rises ever built in West Palm Beach and South Florida.

South Flagler House will offer 107 beautifully designed residences, including one- to seven-bedroom homes, penthouses and guest suites.

FEATURES AND AMENITIES

RESIDENCE AND BUILDING

- 24-hour onsite staff and security
- 24-hour valet and self parking
- 360-foot tree-lined drive aisle to autocourt
- Secured keyed elevators
- Dedicated service elevators
- Package and mailroom with cold storage
- Keyed climate controlled storage
- Two deeded parking spaces per residence
- Bicycle storage and cleaning room
- Electric charging
- Fenced outdoor dog run with sculpture garden

SOCIAL AND ENTERTAINING

- Various indoor and outdoor lounges
- Entertainment lounge with catering kitchen
- Commercial kitchen
- Private dining rooms
- Outdoor dining patio
- Courtyard lounge
- Wine tasting room with wine storage lockers
- Games room including ping pong, billiards and foosball
- Library and card room
- Media room
- Guest suites

SPORTS AND FITNESS

- Pickleball court and lounge
- State-of-the-art fitness center
- Fitness lounge
- Pilates studio
- Golf simulator lounge
- Outdoor recreation lawns
- Yoga studio and outdoor yoga lawn
- Private training studio

SWIM AND SPA

- 25-meter lap pool with sun shelf
- Hot tub
- Poolside cabanas
- Men's spa with vitality pool, ice plunge, steam, sauna, changing and locker rooms
- Women's spa with vitality pool, ice plunge, steam, sauna, changing and locker rooms
- Spa treatment rooms
- Salon

CHILDREN'S RECREATION

- Indoor playroom
- Children's lounge with kitchenette
- Craft room
- Outdoor butterfly garden

BUSINESS

- Business center
- Private offices and executive suites
- Conference rooms

FLOOR 4 | THE CLUB LEVEL DRAFT FLOOR PLAN

ALL-ENCOMPASSING AMENITIES

Promising the spaces, facilities, and services to meet every resident's lifestyle needs, South Flagler House is a self-contained world unto itself with intelligently designed amenities catering to all ages and interests.

SWIM AND SPA

- 25-meter lap pool
- Sun shelf pool
- Hot tub
- Poolside cabanas
- Private cabanas
- Men's spa with vitality pool, ice plunge, steam, sauna and changing and locker rooms
- Women's spa with vitality pool, ice plunge, steam, sauna and changing and locker rooms
- Spa treatment rooms
- Salon

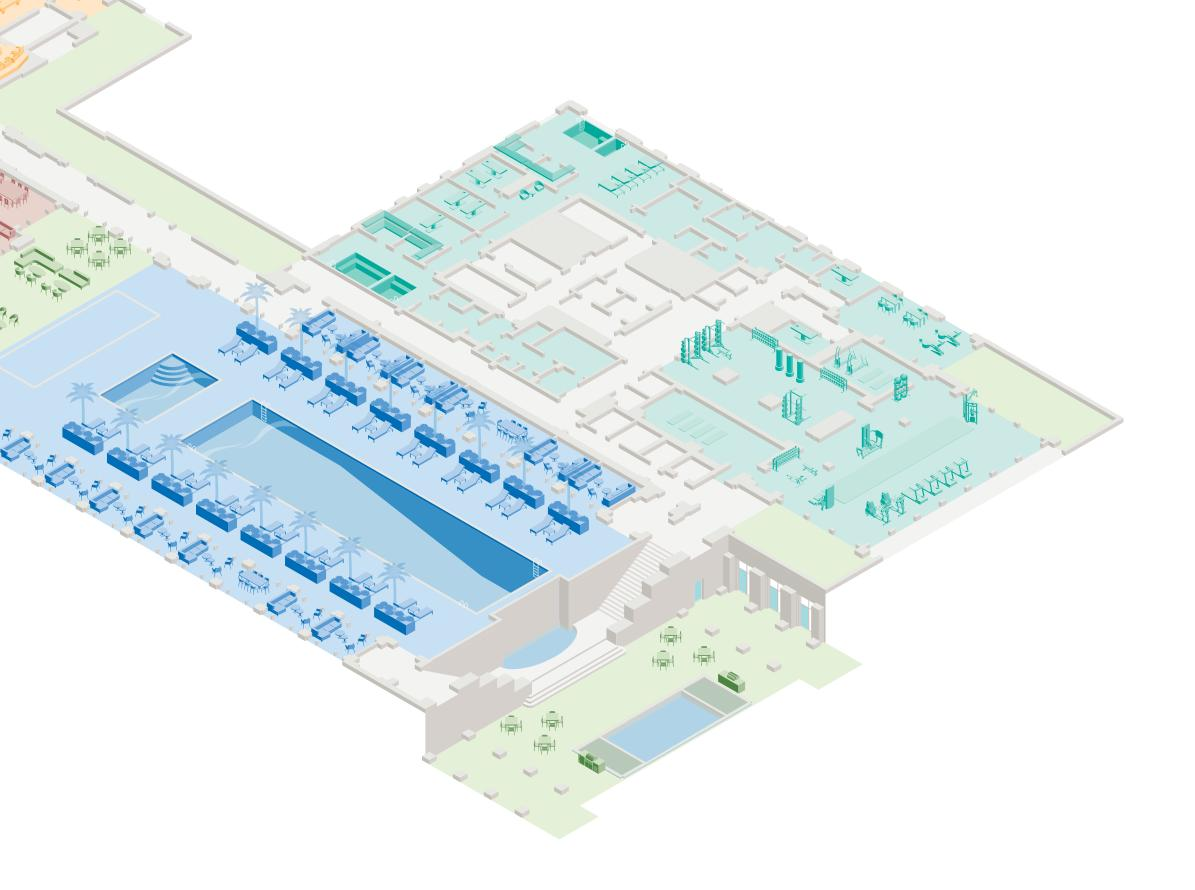
- CHILDREN'S RECREATION
- Indoor playroom
- Children's lounge with kitchenette
- Craft room
- Outdoor garden
- **BUSINESS**
 - Business center
 - Private offices and
 - executives suites
 - Conference rooms

SPORTS AND FITNESS

- Sports court and lounge
- State-of-the-art fitness center
- Fitness lounge
- Pilates studio
- Golf simulator lounge
- Outdoor recreation lawns
- Yoga studio and outdoor yoga lawn
- Private training studio

SOCIAL AND ENTERTAINING Various indoor and

- outdoor lounges
- Entertainment lounge with catering kitchen
- Commercial kitchen
- Private dining rooms
- Outdoor dining patio
- Courtyard lounge
- Wine tasting room with wine storage lockers
- Games room including ping pong, billiards, and foosball
- Library and card room
- Media room











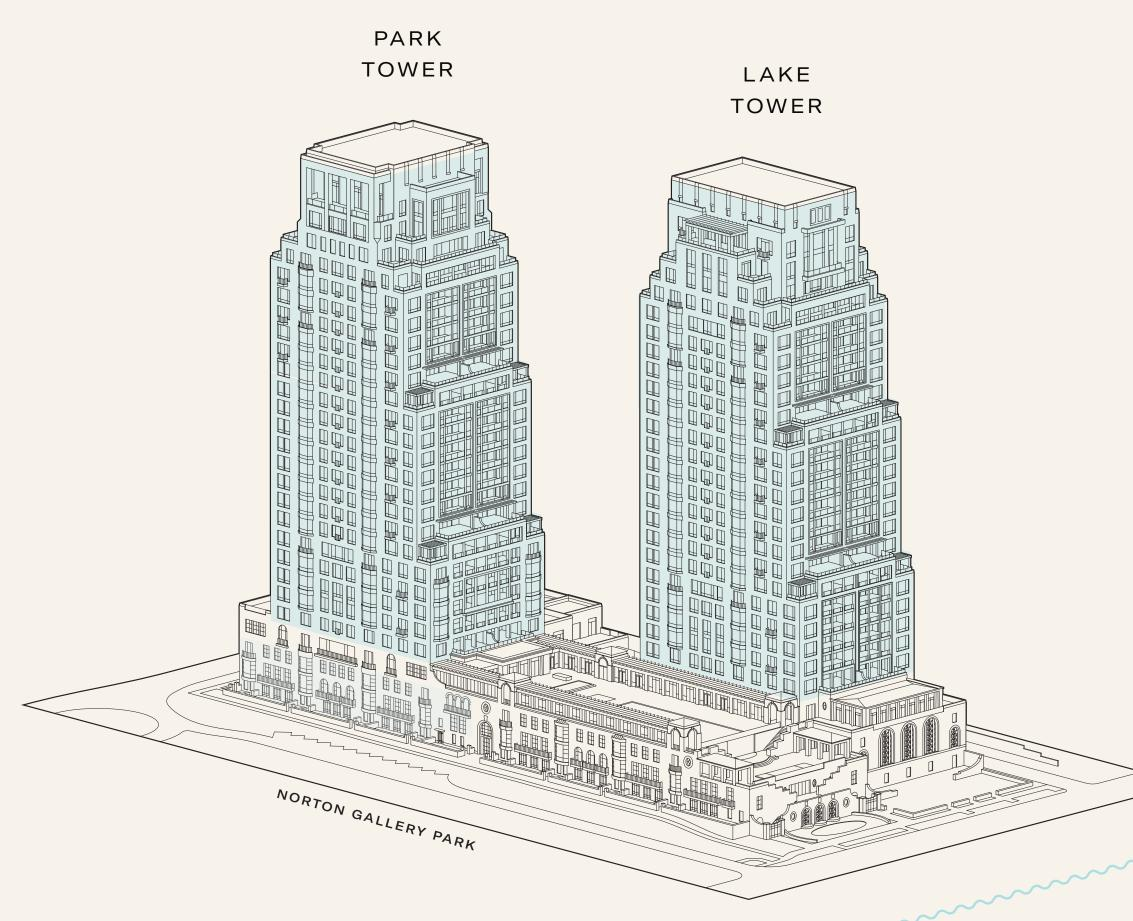




SOUTH FLAGLER HOUSE

THE RESIDENCES

Overview of residence types for each tier in the Park and Lake Towers.



>

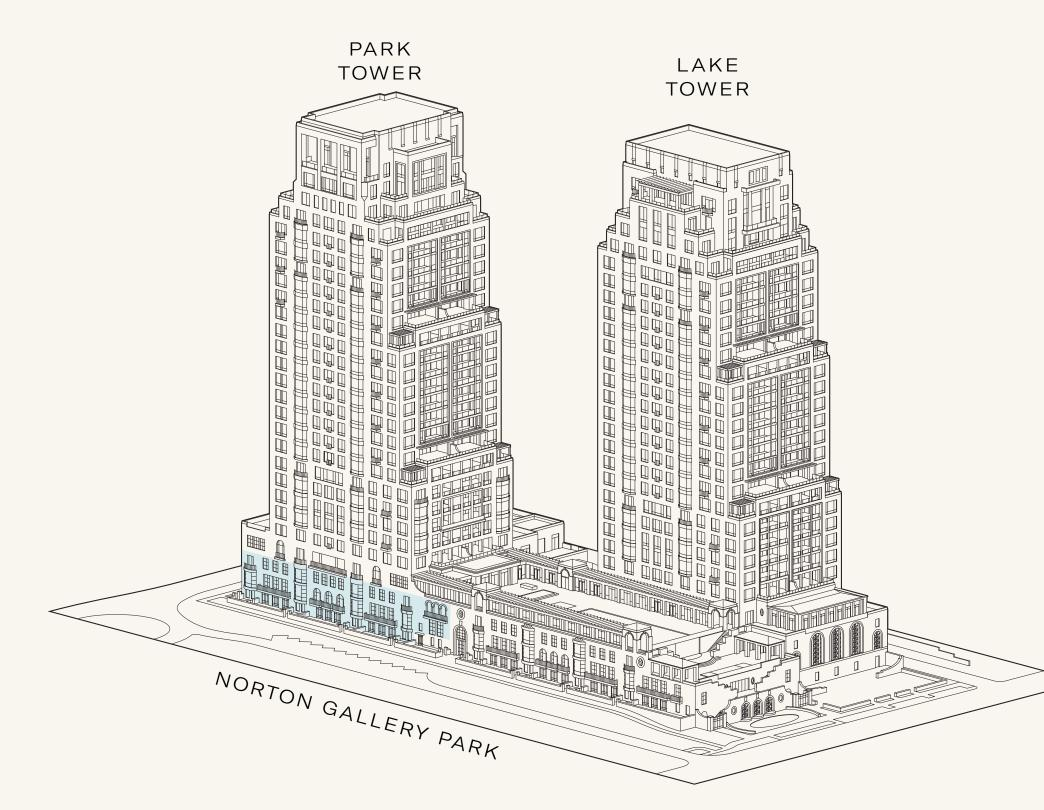
~

PARK RESIDENCES FLOORS 1-3

On floors 1, 2, & 3 there will be 9 different residences ranging in size from approximately 1,800 to 3,000 square feet of interior space.

These unique homes will feature 1 and 2 bedroom configurations and will face south into the Norton's Sculpture Garden.

Residences on the 1st floor will feature private outdoor gardens.



>

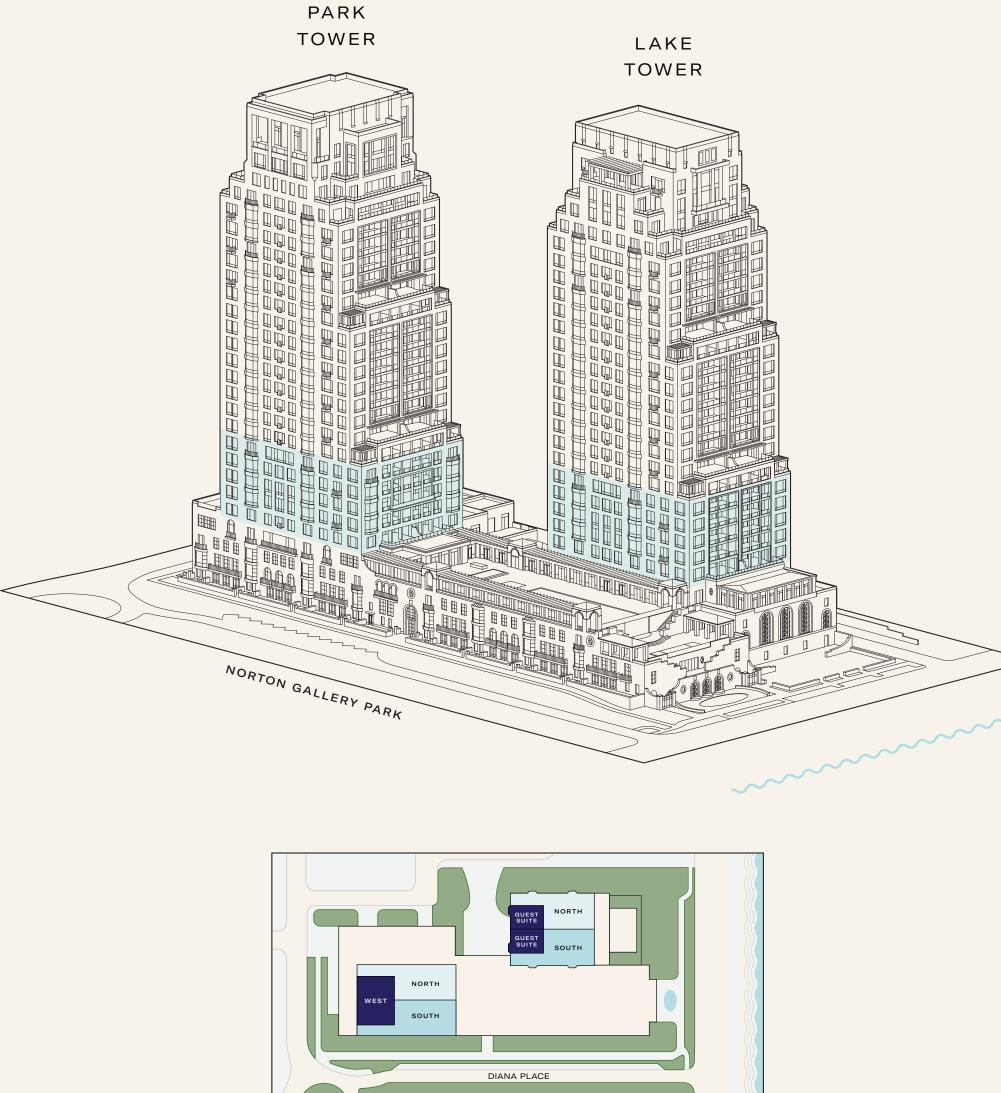
TIER ONE FLOORS 5-9

The first architectural tier of South Flagler House is designed with a fourbedroom North and three-bedroom South residence on each floor. These homes are uniquely programmed to feature an east facing loggia with a minimum depth of 16'.

Tier One of the Park Tower additionally will feature five west-facing two-bedroom residences that are accessible via their own private elevator bay. Tier One of the Lake Tower will feature ten one-bedroom private guest suites that residents of South Flagler House will have the exclusive opportunity to purchase.

Residences located on the 5th floor in each tower will feature extra-large outdoor spaces.

All east facing loggias will be a minimum of 31' wide.



ACTAEON PLACE

TIER TWO FLOORS 10-18

In the second tier of South Flagler House, the Lake Tower will feature a fourbedroom North residence and a fivebedroom South residence on each floor.

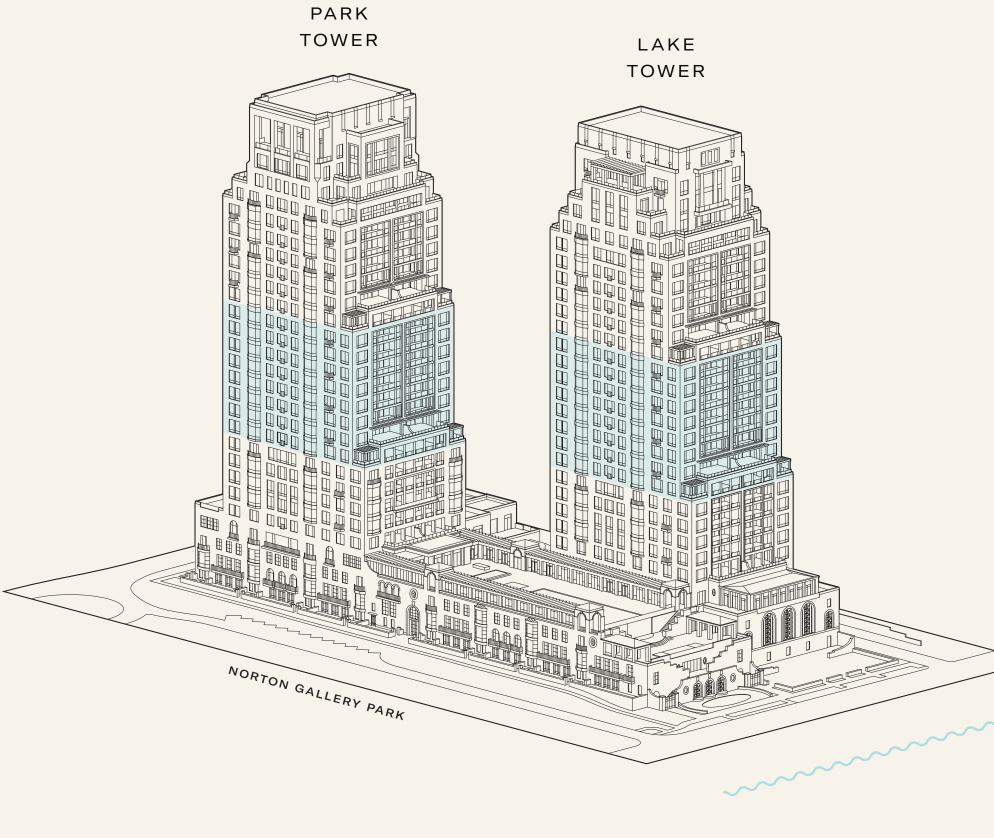
In the second tier of Park Tower there will be a three-bedroom North residence, three-bedroom South residence, and twobedroom West residence on each floor.

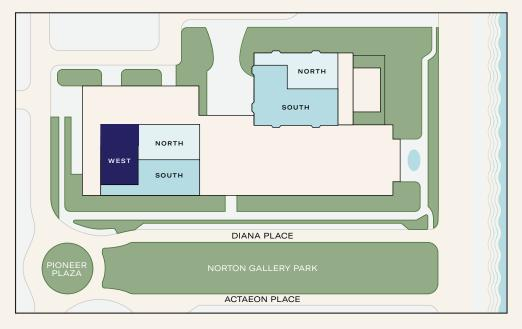
The five-bedroom South residences in the Lake Tower include secondary or "guest" bedrooms on the western facade that offer the unique flexibility of being an attached or detached "guest house" as their design includes a living room, morning kitchen and private entry foyer from the elevator core. Floors 10 and 11 are rare setback levels that provide extra-large east facing loggias extending up to 23' in depth.

The 10th floor loggia is fully covered and includes an uncovered corner loggia located off of the office while the 11th Floor loggia is covered to 12' providing partial shading.

All East facing loggias will be approximately 31' wide.

All West facing loggias will be approximately 30' wide.





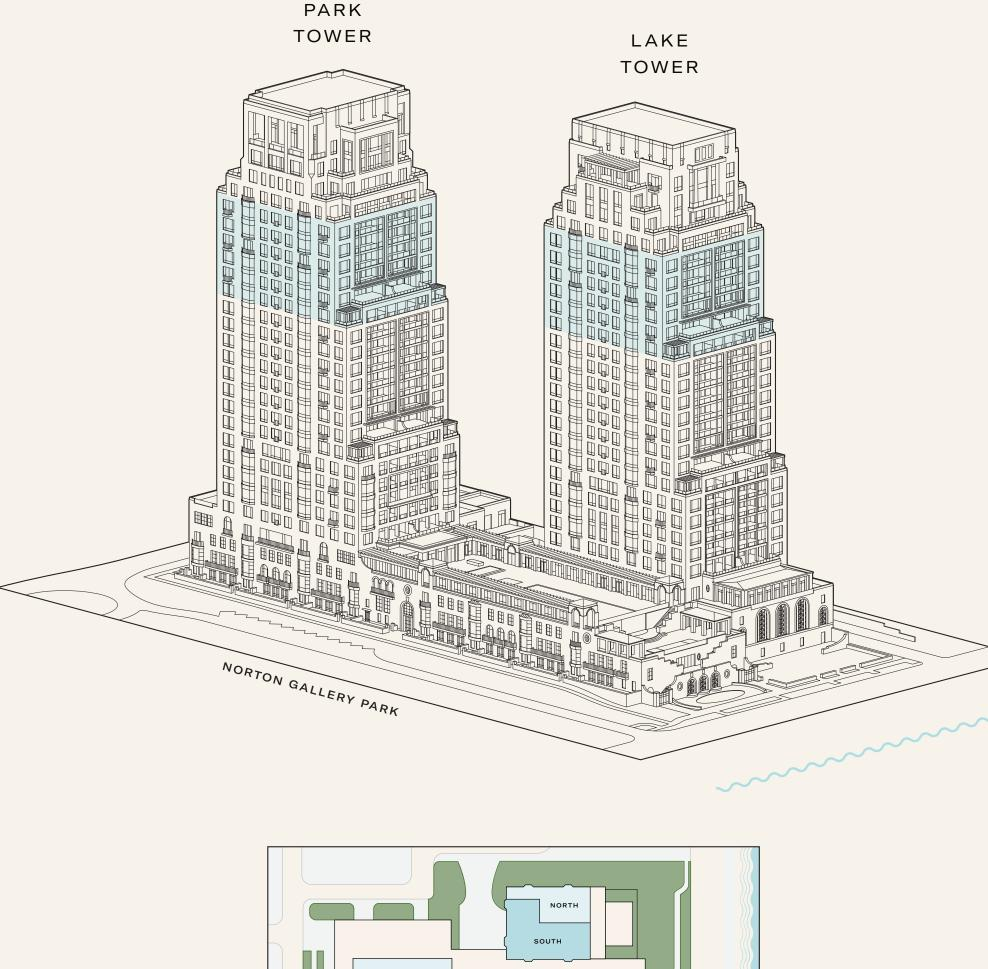
TIER THREE FLOORS 19-24

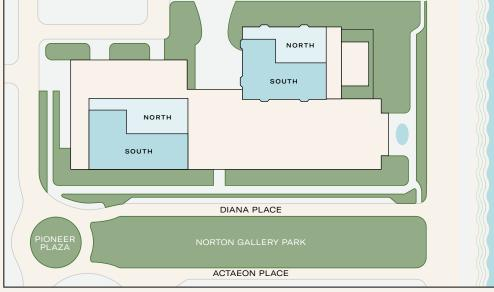
The third tier of South Flagler House is designed with a 3-bedroom North residence and a 4-bedroom South residence on each floor in both the Lake and the Park Towers. Residences span the entire length of the building from East to West and all offer private dining rooms and east facing loggias.

South Residences include a western terrace measuring 10' by 30' and are designed with a flexible attached or detached "guest house". The 19th and 20th floors are rare setback levels that provide extra-large east facing loggias measuring 23' in depth by 31.5' in width.

The 19th Floor loggia is fully covered and includes an uncovered corner terrace located off of the Family Room/Library, while the 20th Floor loggia is partially covered to 12' and does not include a corner terrace.

Floors 21 - 24 include the standard 12' by 31.5' wide loggia.

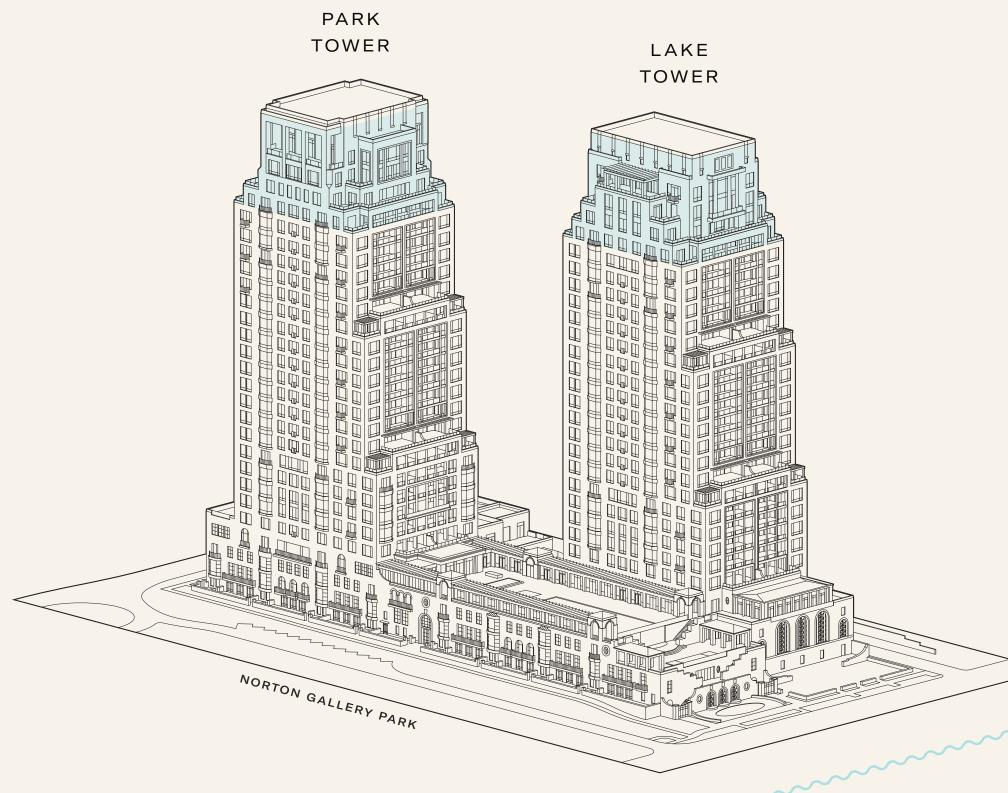




PENTHOUSE FLOORS 25-28

South Flagler House is designed with four half floor penthouses, four full floor penthouses and one duplex penthouse. Each penthouse is unique and offers best in class luxury indoor and outdoor living spaces.

Penthouse Buyers have the opportunity to purchase 1-bedroom residences or private guest suites before they are opened to the rest of the building.




PEMBROOKE & IVES: RESIDENCE INTERIORS

An overview of Pembrooke & Ives fit and finish selections as well as a limited selection of renderings showcasing examples of the beautifully appointed residence interiors.



LOCATION: KITCHEN COUNTERTOP & ISLAND, BAR COUNTERTOP MATERIAL: CALACATTA CALDIA OR NAICA QUARTZITE(HONED)

LOCATION: ALL MILLWORK (EXCEPT LAUNDRY)



MATERIAL PALETTE SOUTH FLAGLER HOUSE

LOCATION: PRIMARY BATH VANITY TOP, WALLS & FLOORS

PORCELAIN TILE

MATERIAL: SATIN STAINLESS STEEL









WATERWORKS HENRY PRESSURE BALANCE (POLISHED NICKEL)



WATERWORKS HENRY DIVERTER (POLISHED NICKEL)

WATERWORKS HENRY WITH COIN EDGE DETAILS DECK-MOUNTED FAUCET (POLISHED NICKEL)



WATERWORKS CLARA SINK



TOTO NEXUS ONE-PIECE TOILET W/WASHLET S550E



WATERWORKS HENRY HAND SHOWER (POLISHED NICKEL)



WATERWORKS HENRY RAIN SHOWER (POLISHED NICKEL)



WATERWORKS HENRY SHOWERHEAD (POLISHED NICKEL)

PRIMARY BATHROOM - PLUMBING FIXTURES SOUTH FLAGLER HOUSE







MTI ANDREA 66"X36"X20.5" TUB CENTER DRAIN (UNDER-MOUNT INSTALLATION WITH STONE DECK) WATERWORKS HENRY DECK-MOUNT TUB FAUCET (POLISHED NICKEL)








MTI CASSANDRA 71.75"X37.5"X22.25" FREE STANDING TUB



WATERWORKS HENRY TUB FILLER (POLISHED NICKEL)





SECONDARY BATHROOMS



SECONDARY BATHROOMS & POWDER ROOMS - PLUMBING FIXTURES SOUTH FLAGLER HOUSE

POWDER ROOMS



WATERWORKS BOND WALL-MOUNTED FAUCET WITH GUILLOCHE LINK KNOB (POLISHED NICKEL)



WATERWORKS CLARA SINK



TOTO NEXUS ONE-PIECE TOILET





NEWPORT BRASS EAST LINEAR FAUCET WITH PULL-DOWN SPRAY (POLISHED NICKEL)



NEWPORT BRASS EAST LINEAR WATER DISPENSER (POLISHED NICKEL)



GALLEY WASHSTATION 3S PRECISION 32"X16" SINK (STAINLESS STEEL + WHITE)

KITCHEN, BAR & LAUNDRY - PLUMBING FIXTURES SOUTH FLAGLER HOUSE

LIVING ROOM BAR (NORTH RESIDENCES ONLY)

LAUNDRY





WATERWORKS BOND BAR TAP (POLISHED NICKEL)

WATERWORKS NORMANDY BAR SINK (POLISHED NICKEL)

GROHE K7 FAUCET WITH PULL-DOWN SPRAY (POLISHED NICKEL)



BLANCO STEELART PRECISION 23" SINK (STAINLESS STEEL)

30' WARMING DRAWER WITH FULL FRONT PANEL

CONTEMPORARY

M SERIES

(2) 30" SINGLE OVEN

M SERIES CONTEMPORARY

1027



M SERIES CONTEMPORARY

30" STEAM OVEN

SUBZERO - WOLF KITCHEN

48" COOK-TOP WITH GRIDDLE

46" PRO HOOD LINER

(CONCEALED IN CABINET)

-



(2) 30" REFRIGERATOR/ FREEZER OVER-AND-UNDER 60" WIDE TOTAL WITH FULL FRONT PANEL



(2) 24" MIELE

DISHWASHER

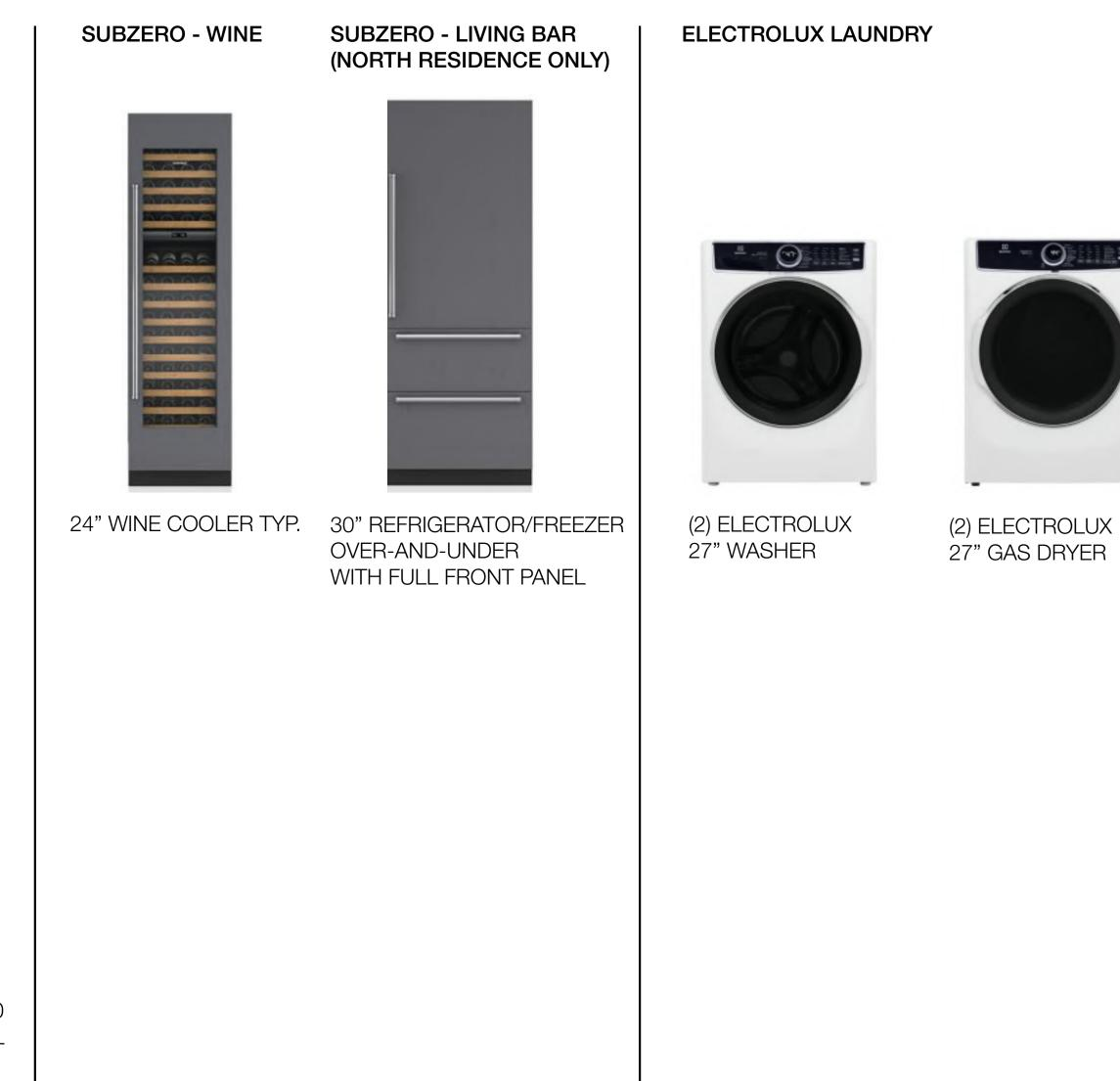
FRONT PANEL

WITH FULL



INSINKERATOR **EVOLUTION PRO 750** GARBAGE DISPOSAL WITH AIR SWITCH

APPLIANCES SOUTH FLAGLER HOUSE






HAMILTON SINKLER BATHROOM DOOR THUMB TURN (POLISHED NICKEL)



HAMILTON SINKLER HAMILTON SINKLER TYPICAL POCKET DOOR LIVING ROOM POCKET DOOR FLUSH PULL FLUSH PULL 36" LONG (POLISHED NICKEL) (POLISHED NICKEL)

HAMILTON SINKLER INTERIOR DOOR LEVER (POLISHED NICKEL)

DOOR HARDWARE SOUTH FLAGLER HOUSE







HAMILTON SINKLER **RIFT-OFF HINGE** (POLISHED NICKEL)

HAMILTON SINKLER DOOR STOP (POLISHED NICKEL)








































WE ARE PLEDGED TO THE LETTER AND SPIRIT OF THE U.S. POLICY FOR ACHIEVEMENT OF EQUAL HOUSING OPPORTUNITY THROUGHOUT THE NATION. WE ENCOURAGE AND SUPPORT AN AFFIRMATIVE ADVERTISING AND MARKETING PROGRAM IN WHICH THERE ARE NO BARRIERS TO OBTAINING HOUSING BECAUSE OF RACE, COLOR, RELIGION, SEX, HANDIOAP, FAMILIAL STATUS OR NATIONAL ORIGIN. There are various methods for calculating the square footage of a Unit and depending on the method of calculation, the quoted square footage of a Unit in advertising materials may vary from the square footage of a Unit as stated or described in the Prospectus and the Declaration. The dimensions of the Unit set forth on the previous page have been calculated from the exterior boundaries of the exterior walls to the centerline of shared walls, without reduction for common elements such as structural walls and other interior structural components of the building. As such, the area set forth on the previous page will be larger than the area calculated in the manner provided in the Declaration. For the area of the Unit calculated in accordance with the technical definition of the Unit, see Exhibit "3" to the Declaration. All depictions of appliances, fixtures, furnishings, counters, soffits, and other matters of detail, including, without limitation, items of finish and decoration, are conceptual only and are not necessarily included in eace generally taken at the greatest points of each given room (as if the room were a perfect rectangle), without regard for any cutouts. Accordingly, the area of the actual room will typically be smaller than the product obtained by multiplying the stated length times width. Consult the Developer's Prospectus for Information regarding what is offered with the Unit and for representations shall be deemed made by Developer and not Related Companies and any purchaser agrees to look solely to Developer". Any and all statements, disclosures and/or any of its affiliates or principals) with respect to any and all matters relating to the marketing and/or deve

ORAL REPRESENTATIONS CANNOT BE RELIED UPON AS CORRECTLY STATING THE REPRESENTATIONS OF THE DEVELOPER. FOR CORRECT REPRESENTATIONS, MAKE REFERENCE TO THIS BROCHURE AND TO THE DOCUMENTS REQUIRED BY SECTION 718.503, FLORIDA STATUTES, TO BE FURNISHED BY A DEVELOPER TO A BUYER OR LESSEE.

